## **Limit and Enclosed Switches**

Multiple Plunger Limit Switches



## FEATURES

- Ideal source of replacement parts for imported machine tools or transplant factories
- Up to 15A capacity
- Variety of switch units
- Roller and chisel plunger are available
- Operating points are precisely factory-
- adjusted
  Fasy mounting and wiring
- Easy mounting and wiring
- NEMA 6, 13 and IEC IP 67 sealing
- Temperature range –10 to +70°C (+14 to +158°F)

One LD series multi-plunger limit switch can replace several individual switches in many machine tooling applications, and on welding and transfer machines in automobile plants.

LD Series

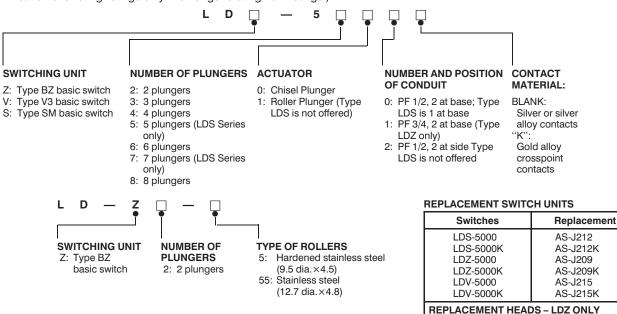
Numerous conduit arrangements are possible, making switch wiring and maintenance simple and inexpensive.

	Catalog Listing		LDS-5000K Series	LDV-5000 Series	LDZ-5000 Series	LD-Z Series
Electrical Specifications	Max. current at max. voltage ratings		5A at 125, 250VAC K series; 0.1A at 125VAC 0.1A at 30VDC	10A at 125, 250VAC 0.5A at 125VDC 0.25A at 250VDC	15A at 125, 250, 480VAC 0.5A at 125VDC 0.25A at 250VDC	15A at 125, 250, 480VAC 0.5A at 125VDC 0.25A at 250VDC
Single Pole Double Throw	Circuitry		SPDT	SPDT	SPDT	SPDT
Operating Characteristics	Plunger	Number	2,3,4,5,6,7,8	2,3,4,6,8	2,3,4,6,8,10,12	2
	F	Pitch	8 ± 0.15mm	12 ± 0.2mm	19 ± 0.2mm	18 ± 0.25mm
		Туре	Chisel-shaped	Chisel-shaped roller	Chisel-shaped roller	Roller
	O.F. max. – N/lb.		10/2.2	14.74/3.3	19.75/4.4	14.74/3.3
	P.T. max. – mm/in.		1.5/0.06	1.5/0.06	1.5/0.06	1.5/0.06
	O.T. min. – mm/in.		2/0.99	3/0.12	3/0.12	3/0.12
	D.T. – mm/in.		0.2/0.008 max.	0.1–0.32 0.004–0.013	0.01–0.05 0.0005–0.002	0.01–0.05 0.0005–0.002

Characteristics: O.F. — Operating Force; P.T. — Pretravel; O.T. — Overtravel; D.T. — Differential Travel; N — Newtons

## **ORDER GUIDE**

(For identification of existing listings only. Not for generating new listings.)



9PA-J68

9PA-J67

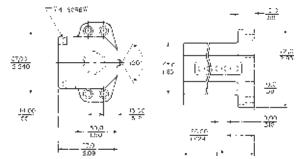
Bevel Roller

## **Limit and Enclosed Switches** Multiple Plunger Limit Switches

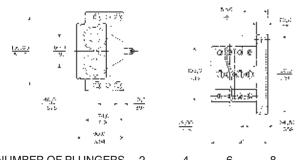
MOUNTING DIMENSIONS (For reference only)

0.0 mm 0.00 inches

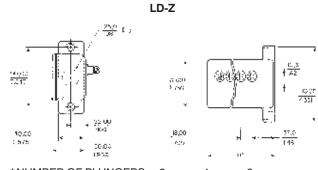




**\*NUMBER OF PLUNGERS** 2 4 6 8 DIMENSION "H" 50 mm 66 mm 82 mm 98 mm LDZ-5000



\*NUMBER OF PLUNGERS 2 8 4 6 DIMENSION "H" 70 mm 108 mm 146 mm 184 mm



**\*NUMBER OF PLUNGERS** 6 2 4 **DIMENSION "H"** 75 mm 110 mm 145 mm

